

Process Instruments

TECHNICAL DATA

ThermoView® TV30

Highlights

Stand-alone camera

Unrestrained, resilient, and completely customizable. Monitor temperatures in severe environments without the need for vulnerable computer equipment with TV30 SA camera models. With multiple areas of interest (AOIs) and a rich feature set of onboard fieldbus protocol options, the Thermoview TV30 thermal imager detects abnormalities with flexible precision.

Directly integrate without a PC with TV30 SA camera models

With TV30 SA camera models set up multiple areas of interest, monitor your process, and access on-board analytics of the fixed thermal imager through a web browser. Interface directly to PLCs or other devices using multiple fieldbus protocols or discreet I/O.

Discover advanced capabilities with TV30 GigE models

For more specialized applications, the TV30 GigE models open up a world of possibilities with their true GigE Vision interface, enabling direct communication between programmers and the camera using standard applications like LabVIEW and MATLAB. Moreover, these cutting-edge GigE models seamlessly integrate with the Fluke Process Instruments ThermoView software, granting access to an extensive array of features and functions available in ThermoView.

Reduced installation cost and space savings

The fixed thermal imager's small footprint allows for easier installation, while multiple fieldbus options simplify integration with your existing process controllers and external devices.

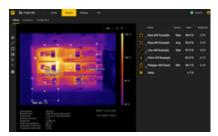
Avoid downtime or costly repairs

Continuously monitor assets, identify defects, and set up alarms when any anomalies are detected.


Built to work in the harshest environments

IP67 housing that guarantees long-term use in the most rugged conditions, with air purge, water cooling jacket, and other accessories available.






The TV30SA offers remote accessibility through a web browser, enabling users to create multiple AOIs (Areas of Interest) within a single camera unit.



ThermoView software for GigE models for factory automation, process inspection, and process monitoring applications





Specifications

Models	TV30-SA/TV30-GE					
Measuring Range	-10 to 1300 °C (14 to 2372 °F)					
Measurement Accuracy	Down to ±2 °C or ±2 % (reading)					
Infrared Resolution	TV33: 320 x 240 TV36: 640 x 480					
Spectral Range	8 - 14 μm					
Detector	Uncooled focal plane array					
Lens Options	30° x 22° Standard 22° x 16° Telephoto 48° x 36° Wide Angle					
Focus Range	Standard: 220 mm (8.7") to ∞ Wide Angle: 100 mm (3.9") to ∞ Telephoto: 190 mm (7.5") to ∞ Motorized lens focus					
Frame Rate	9 or 60 Hz					
Emissivity Correction	0.10 to 1.00					
Supported Protocols	TV33SA/TV36SA: MQTT, OPC UA, DHCP, mDNS (Bonjour) TV33GE/TV36GE: DHCP, mDNS (Bonjour), GigE Vision ver. 2.0 &1.2, GenICam compliant					
Inputs/Outputs	TV33SA/TV36SA: 3 on board inputs/3 onboard outputs, direct interface to additional remote I/O TV33GE/TV36GE: Interface to remote I/O via ThermoView software					
LED Display	Power supply indication, system error codes					
Operating Temperature	-10 to 50°C (14 to 122°F)					
Storage Temperature	-20 to 70°C (-4 to 158°F)					
Humidity	Operating and storage 10 % to 95 %, non-condensing					
Power Supply	24 VDC ± 20 % or Power over Ethernet (IEEE 802.3at)					
Shock Resistance	IEC 60068-2-27 (mechanical shock): 50 g, 6 ms, 3 axes					
Vibration Resistance	IEC 60068-2-26 (sinusoidal vibration): 3 g, 11 – 200 Hz, 3 axes					
Environmental Protection	IP67					
Dimensions (W x H x L)	Approximately 50 x 50 x 142 mm (1.96 x 1.96 x 5.58")					
Software	TV33SA/TV36SA: Web interface TV33GE/TV36GE: ThermoView Software, Web interface (basic configuration)					

Thermal Imager Rear View

C€\(\overline{\

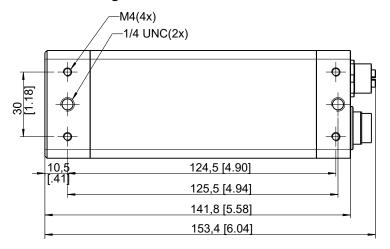
LED (Status) Power input (all models), I/O (SA models only) Ethernet PoE Made in Germany WWW flucture of the state of

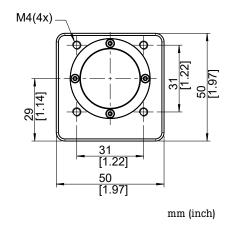
Thermal Imager Front View





Thermal Imager Dimensions





Accessories



A-TV30-AP

Air purge collar (For use with all TV30 camera models to keep the camera window clean)



A-TV30-AP-WC

Cooling jacket with air purge collar (For use in ambients up to 200 °C (392 °F))



A-TV-ENCVW

Outdoor enclosure

Additional accessories include but are not limited to:

- Mounting base (A-TV30-MB)
- Swivel bracket (A-BR-S)
- · Various length Ethernet and fiber optic cables
- I/O accessories

Scope of Delivery

TV30 thermal imagers are shipped with:

- Calibration certification (downloadable from camera)
- Quick reference guide
- Safety sheet

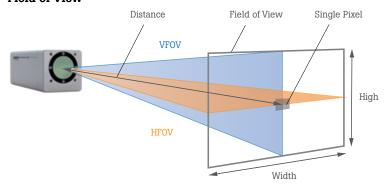


Distance to Object

Lens Field of View examples (TV33)

Lens Type	Distance		HFOV		VFOV		Pixel Size	
	m	ft	m	ft	m	ft	mm	in
Standard Lens	0.5	1.6	0.3	0.9	0.2	0.6	0.82	0.032
	1.0	3.3	0.5	1.8	0.4	1.3	1.64	0.065
	3.0	9.8	1.6	5.3	1.2	3.8	4.90	0.193
	10.0	32.8	5.4	17.6	3.9	12.8	16.35	0.648
Wide Angle	0.5	1.6	0.4	1.4	0.3	1.0	1.31	0.516
	1.0	3.3	0.9	2.9	0.7	2.1	2.62	0.103
	3.0	9.8	2.7	8.7	2.0	6.4	7.85	0.309
	10.0	32.8	8.9	29.2	6.5	21.3	26.16	1.030

Field of View



HFOV - Horizontal Field of View (horizontal aperture angle) VFOV - Vertical Field of View (vertical aperture angle)

Measuring field sizes can be calculated online at: www.flukeprocessinstruments.com/SpotSizeCalculator

These products are controlled under ECCN 6A003.B.4.B and an export license is needed for certain destinations. Please see RS1 controls for licensing requirements.

The Fluke Process Instruments Guarantee

The ThermoView TV30 thermal imager is supported by a two year warranty. With a network of trained representatives and agents in over one hundred countries and offices located in the U.S., Germany and China, we provide local service and support.

Fluke Process Instruments

Americas

Everett, WA USA

+1 800 227 8074 (USA and Canada) +1 425 446 6300

solutions@flukeprocessinstruments.com

EMEA

Berlin, Germany

Tel: +49 30 4 78 00 80 info@flukeprocessinstruments.de

China

Beijing, China Tel: +8610 6438 4691 info@flukeprocessinstruments.cn

Japan

Tokyo, Japan +81 03 6714 3114 info@flukeprocessinstruments.jp

Asia East and South

India Tel: +91 22 6249 5028 Singapore Tel: +65 6799 5578 sales.asia@flukeprocessinstruments.com

Worldwide Service

Fluke Process Instruments offers services, including repair and calibration. For more information, contact your local office.

www.flukeprocessinstruments.com

© 2023 Fluke Process Instruments Specifications subject to change without notice. 9/2023 6014036A-EN